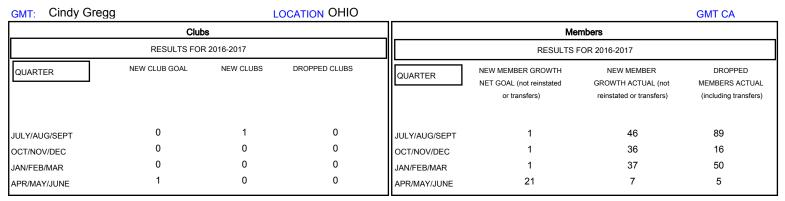
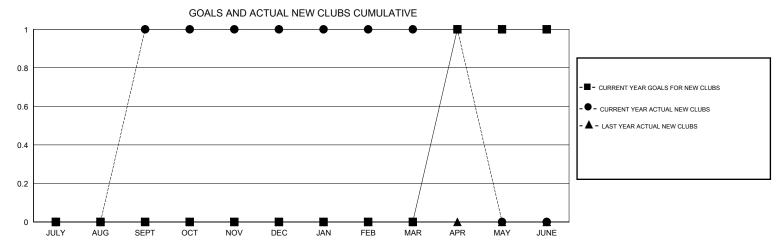


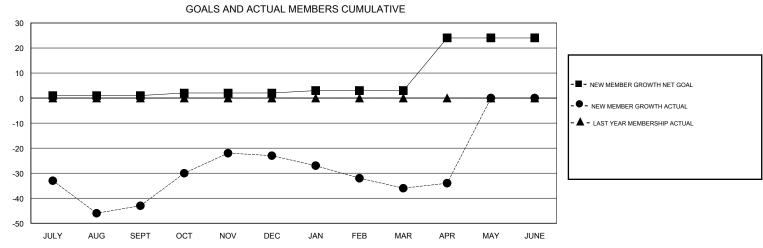
MONTHLY MEMBERSHIP PROGRESS REPORT

District 13 OH1

Results as of: 4/30/2017







DROPPED CLUBS: 0 DROPPED MEMBERS		35 CLUBS OF 60 ADDED 1 OR MORE NEW MEMBERS	GENDER DISTR MALE FEMALE	IBUTION 1,358 (79.23%) 356 (20.77%)	
DECEASED	27	CLICK HERE FOR CUMULATIVE MEMBERSHIP DATA	TOTAL FAMILY UNIT MEMBERS		278
CLUB CANCELLED OTHER	0 133		FAMILY MEMBERS PAYING HALF 14		142
TOTAL	160				